



Welding Tools for the Professional



## **A Smart Approach**

Parker Torchology is shaped by people with vision, a passion for improvement and a belief in delivering the very best Welding and Cutting Torch Range in the World.

We expect a great deal from our products, so we ask a lot of ourselves and our engineers.

Our mantra: Innovation, Technology, Performance.





### DNA

Design and Engineering excellence are at the core of everything we do.

Every torch we build is driven by our relentless pursuit of perfection.

### **Premium Features**

At Parker Torchology we do things differently, we strive to solve your problems with the perfect product to suit your needs. We create smart product features encased in cutting-edge design to ensure you always have the best tools to hand.








### Testing, Testing, Testing

Parker Torchology name.

It takes patience to develop a new product, it's a lot more than a great idea.

Product development is an iterative process, trying something over and over, changing one small variable at a time.

We build endless prototypes and test pieces that undergo months of rigorous testing. Only once a product has passed up to 88 different test procedures, with every single part tested separately do we consider our latest designs ready for market.





### Partners

Our customers and business partners play a vital role in our development. With the core aim to strive together, we work with end users, distributors and academic institutions alike.

As a result we share fundamental values in order to succeed in our respective market places, supporting economic growth and collaborative opportunities with others.





### **A Bright Future**

Technology doesn't stand still, which is why we are constantly innovating to bring you the best products on the market.

Our strong vision and focused innovation strategy, not to mention our passion to revolutionize the industry, ensure that Parker Torchology is a byword for excellence.

## We Talk Torches



16

17

18

20

22

23

## Contents

Suregrip Surecut Plasma Cutting Torch Range Features Focus	6
Suregrip Surecut Plasma Cutting Torch Range Overview and Ratings	8
Surecut Specification Information	
Arc Strike , Cable and Wiring System Explained	10
Torch Package Configurator	12
Torch Range	
Torch Range Suregrip Surecut Plasma SCP 25	13
5	13 14

Air-Cooled

Suregrip	Surecut	Plasma	SCMP	120R

**Machine Torch Series** 

Suregrip Surecut Plasma SCP 80

Suregrip Surecut Plasma SCP 80R

Suregrip Surecut Plasma SCP 120

Suregrip Surecut Plasma SCP 120R

Suregrip Surecut Plasma SCMP 80R

### **Wear Parts**

Cutting Tips	24
Electrodes	26
Swirl Rings	26
Retaining Caps	27
Shield Cap Bodies	27
Stand off Guides	28
Shield Caps	28
Shield Cap Gouging	28
Cooling Tubes	29
Cutting Buggies	29
Circle / Cutting Attachment Kits	30
Wear Parts Configuration Tables	31

### **Air-Cooled Features Focus**

A unique system of Arc initiation removes the traditional requirements of potentially dangerous levels of high frequency.

### A Safe and Sound Strike Without High Frequency



**Arc Initiation Systems** 

Patented Arc strike technology initiates the pilot arc without the use of high frequency

### Safety Systems

A twin "fail-safe" system located beneath the shield cap ensures the torch cannot be activated if the cap is removed



**Air-Cooled** 



### **Torch Bodies**

Produced from precision tolerance machined parts and aerospace polymers

## **Features Focus**

### **Cutting Tools for the Professional**



### Ergonomics – For Comfort and Handleability

Large surface area grips improve positionability and operator comfort
Cable supports are designed to offer the greatest flexibility

### Trigger System

A patented slide to operate switch system is easy to operate and prevents accidental torch ignition





### Terminations

Terminations available for separate and central connector cable types

## The Smart Way To Buy Welding and Cutting Tools





Ratings: 25 Amp to 120 Amp



Rating:	25A	40A	60A	80A	80A
<b>Cutting Thickness</b>	6-8mm	8-12mm	12-20mm	20-25mm	20-25mm
Duty Cycle:	60%	60%	60%	60%	60%
Gas	Air/N <sub>2</sub>				
Gas Pressure	2.8 bar	4.5-5.0	4.5-5.0 bar	4.5-5.0 bar	4.5-5.0 bar
Gas riessure	40 psi	bar 65-75 psi	65-75 psi	65-75 psi	65-75 psi
Gas Flow	40 l/min	100 l/min	110 l/min	110 l/min	110 l/min
Gastiow	85 scfh	210 scfh	230 scfh	230 scfh	230 scfh
Pilot	Electrode to Tip				
Ignition	Back Striking				
ightion	Without HF				
Post Flow	90 sec				

Ratings: 25 Amp to 120 Amp

Post Flow

90 sec



Model	SCP 120	SCP 120R	SCMP 80R	SCMP 120R
Technical Data				
Cooling Method	Air-Cooled	Air-Cooled	Air-Cooled	Air-Cooled
Rating:	120A	120A	80A	120A
Cutting Thickness	30-35mm	30-35mm	20-25mm	30-35mm
Duty Cycle:				
Gas	60%	60%	60%	60%
Gas	Air/N <sub>2</sub>	Air/N <sub>2</sub>	Air/N <sub>2</sub>	Air/N <sub>2</sub>
Gas Pressure	4.5-5.0 bar 65-75 psi	4.5-5.0 bar 65-75 psi	4.5-5.0 bar 65-75 psi	4.5-5.0 bar 65-75 psi
Gas Flow	200 l/min 420 scfh	200 l/min 420 scfh	110 l/min 230 scfh	200 l/min 420 scfh
Pilot	Electrode to Tip	Electrode to Tip	Electrode to Tip	Electrode to Tip
	Back Striking	Back Striking	Back Striking	Back Striking
Ignition	Without HF	Without HF	Without HF	Without HF

90 sec

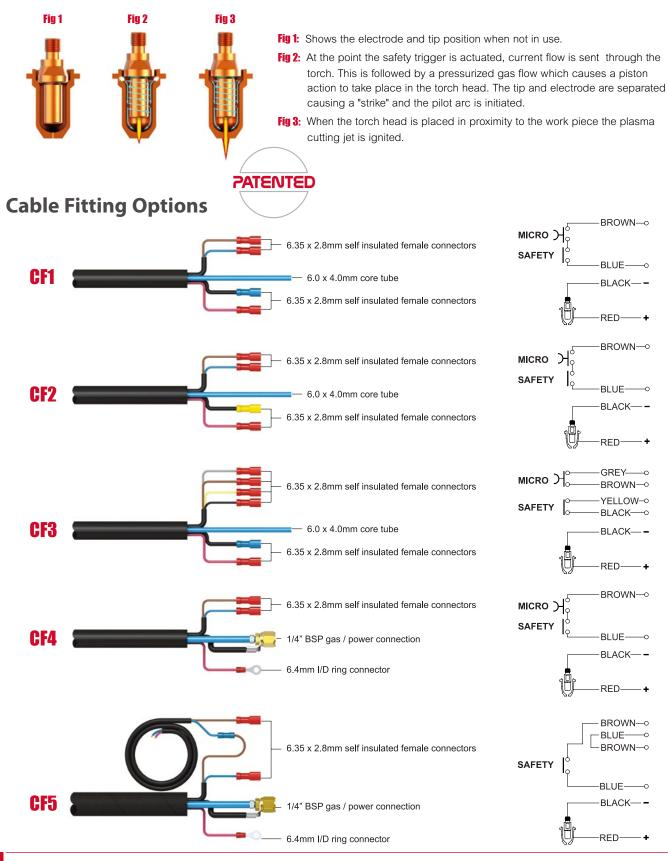
90 sec

90 sec



Arc Strike, Cable and Wiring System Explained


## **Arc Initiation Explained**



**Cables and Wiring System Explained** 



## **Central Connector Options**



• Denotes standard termination option

•

CC1

CC2

CC3

Torch Packages can be configured according to customer requirements. See Page 12.

•


•

•

•



Torch Package Configurator



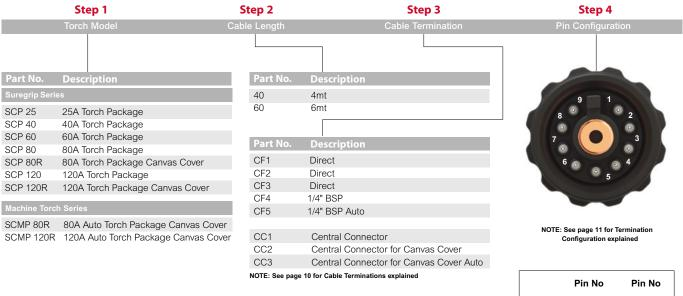
## **Ordering Information**

Torch package part numbering is configured using the simple 4 stage system outlined below:

- 1. Select the correct model of torch
- 2. Select the cable length required
- 3. Select the power cable connections required
- 4. If you have selected a CC style termination, specify the pin numbers for the
  - Switch system
  - Safety system
  - Pilot arc
  - Any other requirements

### Example: SCP 120-60-CF4

Suregrip Surecut 120 Torch Package x 6mt c/w separate cables and 1/4" BSP fitting

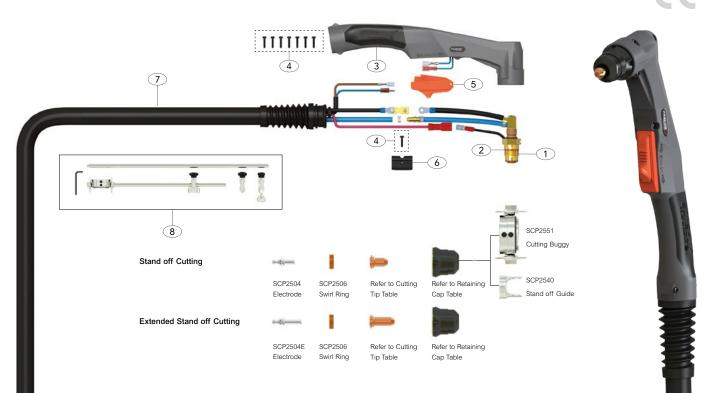


	Pin No	Pin No
Switch		
Safety		
Pilot Arc		
Others		

Rating: 25A Air/N $_2$  gas, @ 60% duty cycle. Air-Cooled Cutting Torch Range



1



### Model

Description	Part No.	
Suma min Dia anna Cuttin a Tauch Da sha na	4mt	6mt
Suregrip Plasma Cutting Torch Package	SCP25-40-CF1	SCP25-60-CF1

Alternative torch packages can be configured using the configurator on page 12

### **Wear Parts**


<b>Cutting Tips</b>			
Part No.	Description	Bore Ø A	Amps
SCP2520-06	Cutting Tip	0.65mm	10-20A
*SCP2520-08	Cutting Tip	0.8mm	20-30A
SCP2520-06E	Cutting Tip Extended	0.65mm	10-20A
SCP2520-08E	Cutting Tip Extended	0.8mm	20-30A

#### **Retaining Caps**

Р	art No.	Description
S	CP2530-1	Retaining Cap, 1 hole
*S	CP2530-2	Retaining Cap, 2 holes
S	CP2530-4	Retaining Cap, 4 holes

### **Spare Parts**

	Part No.	Description
1	SCP2501	SCP25 70° Torch Head Kit
2	SCP2508	O Ring
3	SCP2514	Plasma Handle Kit
4	SCPSP1	Screw Pack
5	SCP2516	Plasma Safety Trigger
6	SCP2515	Location Block
7	*SCP2519-40-#	Cable Assembly Complete x 4mt
	*SCP2519-60-#	Cable Assembly Complete x 6mt
8	SCP2550	Circle Cutting Attachment Kit





Rating: 40A Air/N<sub>2</sub> gas, @ 60% duty cycle. Air-Cooled Cutting Torch Range

#### IIIIIII (4)3 $\bigcirc$ 5 (4)-**I** 2 (1)6 -N: N 1 SCP2551 8 Cutting Buggy Stand off Cutting 追 SCP2540 SCP2504 SCP2506 Refer to Cutting Refer to Retaining Stand off Guide 13 Swirl Ring Electrode Tip Table Cap Table Extended Stand off Cutting -SCP2504E SCP2506 Refer to Retaining Refer to Cutting Tip Table Cap Table Electrode Swirl Ring

### Model

Description	Part No.	
Committe Discourse Contribution Transla De das se	4mt	6mt
Suregrip Plasma Cutting Torch Package	SCP40-40-CF2	SCP40-60-CF2

Alternative torch packages can be configured using the configurator on page 12

### **Wear Parts**

### **Cutting Tips**

Part No.	Description	Bore Ø A	Amps
SCP2520-06	Cutting Tip	0.65mm	10-20A
* SCP2520-08	Cutting Tip	0.8mm	20-30A
SCP2520-06E	Cutting Tip Extended	0.65mm	10-20A
SCP2520-08E	Cutting Tip Extended	0.8mm	20-30A
*SCP2520-09	Cutting Tip	0.9mm	30-40A
SCP2524-09	Cutting Tip Flat	0.9mm	30-40A
SCP2522-09	Cutting Tip Cross Groove	0.9mm	30-40A
SCP2522-09E	Cutting Tip Extended Cross Groove	0.9mm	30-40A


### **Retaining Caps**

Part No.	Descrip
*SCP2530-6	Retainin
SCP2530-6I	Retainin

2530-6Retaining Cap, 6 holes2530-6LRetaining Cap, 6 holes Maximum Life

### **Spare Parts**

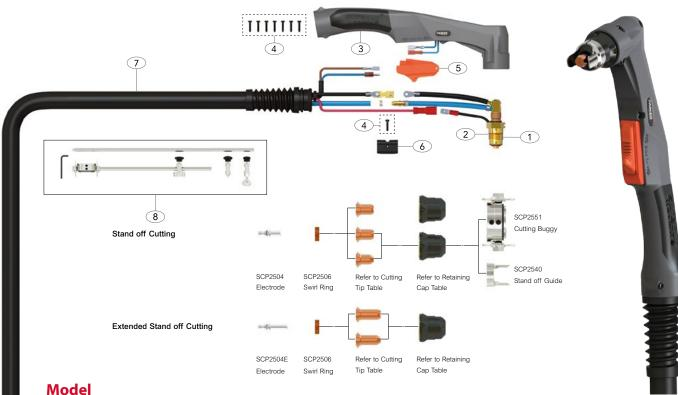
	Part No.	Description
1	SCP4001	SCP40 70° Torch Head Kit
2	SCP2508	O Ring
3	SCP2514	Plasma Handle Kit
4	SCPSP1	Screw Pack
5	SCP2516	Plasma Safety Trigger
6	SCP2515	Location Block
7	*SCP4019-40-#	Cable Assembly Complete x 4mt
	*SCP4019-60-#	Cable Assembly Complete x 6mt
8	SCP2550	Circle Cutting Attachment Kit



Rating: 60A Air/N<sub>2</sub> gas, @ 60% duty cycle. **Air-Cooled Cutting Torch Range** 



1



Description	Part No.	
Suregrip Plasma Cutting Torch Package	4mt	6mt
	SCP60-40-CF2	SCP60-60-CF2

Alternative torch packages can be configured using the configurator on page 12

### **Wear Parts**

### **Cutting Tips**

Part No.	Description	Bore Ø A	Amps
SCP2520-06	Cutting Tip	0.65mm	10-20A
* SCP2520-08	Cutting Tip	0.8mm	20-30A
SCP2520-06E	Cutting Tip Extended	0.65mm	10-20A
SCP2520-08E	Cutting Tip Extended	0.8mm	20-30A
SCP2522-09	Cutting Tip Cross Groove	0.9mm	30-40A
SCP2522-09E	Cutting Tip Extended	0.9mm	30-40A
SCP2524-10	Cutting Tip Flat	1.0mm	40-50A
SCP2524-11	Cutting Tip	1.1mm	50-60A

#### **Retaining Caps**

Part No.	Description
*SCP2530-6	Retaining Cap, 6 holes
SCP2530-6L	Retaining Cap, 6 holes Maximum Life

### **Spare Parts**

	Part No.	Description
1	SCP6001	SCP60 70° Torch Head Kit
2	SCP2508	O Ring
3	SCP2514	Plasma Handle Kit
4	SCPSP1	Screw Pack
5	SCP2516	Plasma Safety Trigger
6	SCP2515	Location Block
7	*SCP6019-40-#	Cable Assembly Complete x 4mt
	*SCP6019-60-#	Cable Assembly Complete x 6mt
8	SCP2550	Circle Cutting Attachment Kit





Rating: 80A Air/N<sub>2</sub> gas, @ 60% duty cycle. Air-Cooled Cutting Torch Range

#### IIIIIII (4)3 7 5 2 1 6 1:1 SCP8051 Cutting Buggy (8) Stand off Cutting SCP8002 SCP8004 SCP8006 Refer to Cutting Refer to Retaining SCP8040 Cooling Tube Electrode Swirl Ring Tip Table Cap Table Stand off Guide Contact Cutting 20 SCP8002 SCP8004 SCP8006 Refer to Cutting SCP8031 SCP8041 Cooling Tube Electrode Swirl Ring Tip Table Shield Cap Body Shield Cap Gouging SCP8002 SCP8004 SCP8006 Refer to Cutting SCP8031 SCP8043 Cooling Tube Electrode Swirl Ring Tip Table Shield Cap Body Shield Cap Gouging Model

Description	Part No.	
Suregrip Plasma Cutting Torch Package	4mt	6mt
	SCP80-40-CF4	SCP80-60-CF4

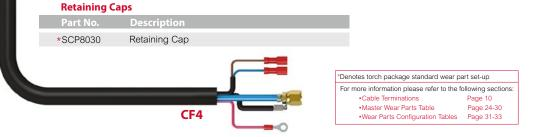
Alternative torch packages can be configured using the configurator on page 12

### **Wear Parts**

<b>Cutting Tips</b>			
Part No.	Description	Bore Ø A	Amps
SCP8022-09	Cutting Tip Cross Groove	0.9mm	30-40A
SCP8028-16	Gouging Tip	1.6mm	80A
SCP8020-10	Cutting Tip	1.0mm	40-50A
SCP8020-11	Cutting Tip	1.1mm	50-60A
SCP8020-12	Cutting Tip	1.2mm	60-70A
* SCP8020-13	Cutting Tip	1.3mm	70-80A
SCP8026-10	Cutting Tip Contact	1.0mm	40-50A
SCP8026-11	Cutting Tip Contact	1.1mm	50-60A
SCP8026-12	Cutting Tip Contact	1.2mm	60-70A
SCP8026-13	Cutting Tip Contact	1.3mm	70-80A

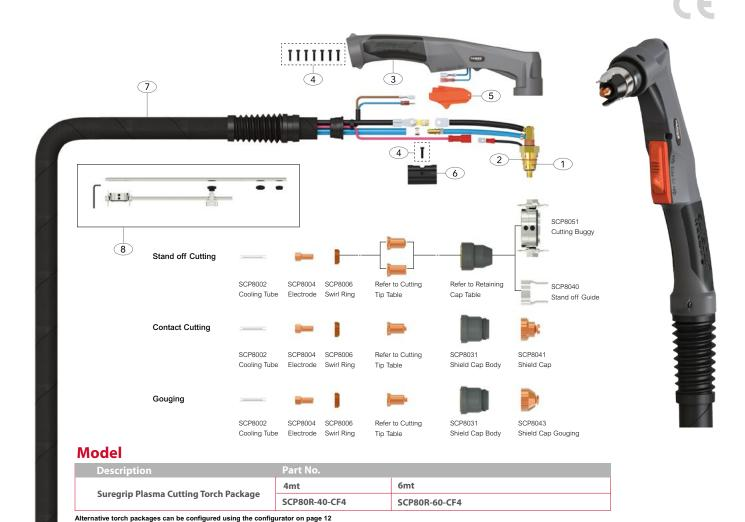
### **Spare Parts**

	Part No.	Description
1	SCP8001	SCP80 70° Torch Head Kit
2	SCP2508	O Ring
3	SCP8014	Plasma Handle Kit
4	SCPSP1	Screw Pack
5	SCP2516	Plasma Safety Trigger
6	SCP8015	Location Block
7	*SCP8019-40-#	Cable Assembly Complete x 4mt
	*SCP8019-60-#	Cable Assembly Complete x 6mt
8	SCP8050	Circle Cutting Attachment Kit



Rating: 80A Air/N<sub>2</sub> gas, @ 60% duty cycle. Air-Cooled Cutting Torch Range





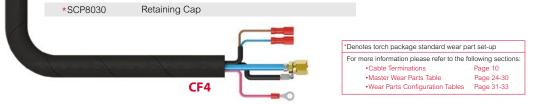
### **Wear Parts**

**Retaining Caps** 

Part No.	Description	Bore Ø A	Amps
SCP8022-09	Cutting Tip Cross Groove	0.9mm	30-40A
SCP8028-16	Gouging Tip	1.6mm	80A
SCP8020-10	Cutting Tip	1.0mm	40-50A
SCP8020-11	Cutting Tip	1.1mm	50-60A
SCP8020-12	Cutting Tip	1.2mm	60-70A
* SCP8020-13	Cutting Tip	1.3mm	70-80A
SCP8026-10	Cutting Tip Contact	1.0mm	40-50A
SCP8026-11	Cutting Tip Contact	1.1mm	50-60A
SCP8026-12	Cutting Tip Contact	1.2mm	60-70A
SCP8026-13	Cutting Tip Contact	1.3mm	70-80A

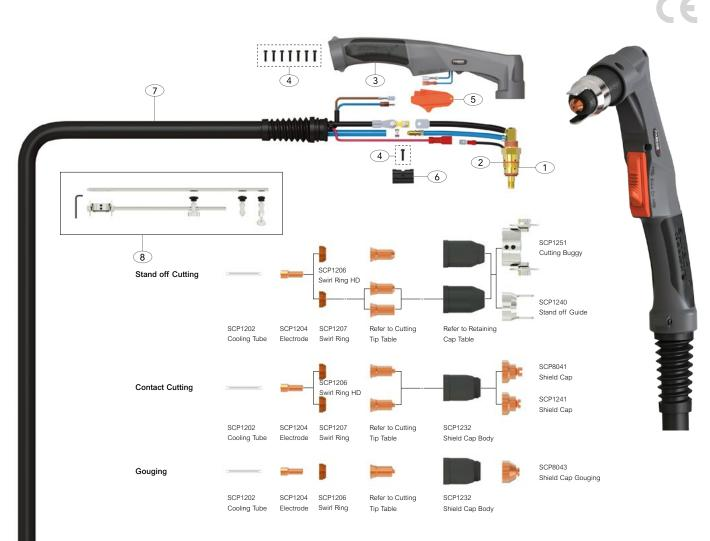
### Spare Parts

	Part No.	Description
1	SCP8001	SCP80 70° Torch Head Kit
2	SCP2508	O Ring
3	SCP8014C	Plasma Handle Kit
4	SCPSP1	Screw Pack
5	SCP2516	Plasma Safety Trigger
6	SCP8015	Location Block
7	*SCP8019C-40-#	Cable Assembly Complete x 4mt
	*SCP8019C-60-#	Cable Assembly Complete x 6mt
8	SCP8050	Circle Cutting Attachment Kit





Rating: 120A Air/N<sub>2</sub> gas, @ 60% duty cycle. Air-Cooled Cutting Torch Range



### Model

Description	Part No.	
Suregrip Plasma Cutting Torch Package	4mt	6mt
	SCP120-40-CF4	SCP120-60-CF4

Alternative torch packages can be configured using the configurator on page 12



Rating: 120A Air/N<sub>2</sub> gas, @ 60% duty cycle. Air-Cooled Cutting Torch Range



### **Wear Parts**

Cutting Tips
--------------

Part No.	Description	Bore Ø A	Amps
SCP1220-10	Cutting Tip	1.0mm	40-50A
SCP1220-11	Cutting Tip	1.1mm	50-60A
SCP1220-12	Cutting Tip	1.2mm	60-70A
SCP1221-14	Cutting Tip	1.4mm	80-90A
SCP1221-15	Cutting Tip	1.5mm	100-110A
*SCP1221-16	Cutting Tip	1.6mm	110-120A
SCP1222-09	Cutting Tip Contact	0.9mm	30-40A
SCP1228-22	Gouging Tip	2.2mm	120A
SCP1226-10	Cutting Tip Contact	1.0mm	40-50A
SCP1226-11	Cutting Tip Contact	1.1mm	50-60A
SCP1226-12	Cutting Tip Contact	1.2mm	60-70A
SCP1227-14	Cutting Tip Contact	1.4mm	80-90A
SCP1227-15	Cutting Tip Contact	1.5mm	100-110A
SCP1227-16	Cutting Tip Contact	1.6mm	110-120A

Spare	Parts	

	Part No.	Description
1	SCP1201	SCP120 70° Torch Head Kit
2	SCP1208	O Ring
3	SCP8014	Plasma Handle Kit
4	SCPSP1	Screw Pack
5	SCP2516	Plasma Safety Trigger
6	SCP8015	Location Block
7	*SCP8019-40 -#	Cable Assembly Complete x 4mt
	*SCP8019-60 -#	Cable Assembly Complete x 6mt
8	SCP1250	Circle Cutting Attachment Kit

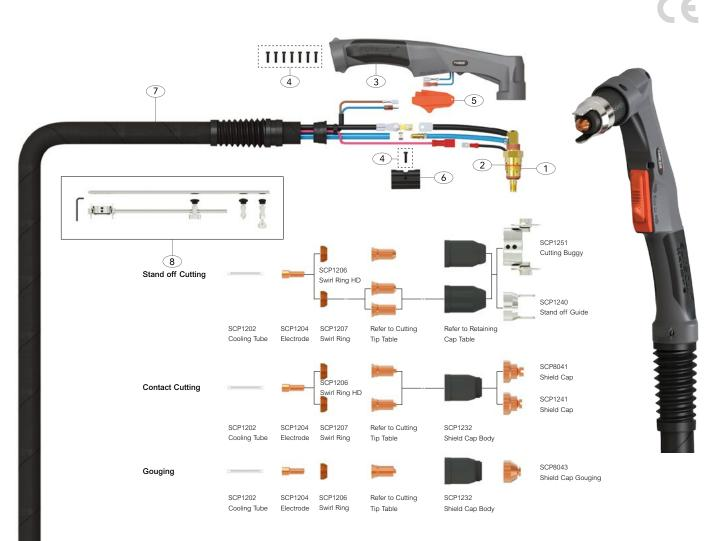
### **Retaining Caps**

I

Part No.	Description
SCP1230	Retaining Cap , 30-70A
*SCP1231	Retaining Cap, 80-120A



Rating: 120A Air/N<sub>2</sub> gas, @ 60% duty cycle. Air-Cooled Cutting Torch Range



### Model

Description	Part No.	
Come ania Dia ana Costin a Tauch Da da an	4mt	6mt
Suregrip Plasma Cutting Torch Package	SCP120R-40-CF4	SCP120R-60-CF4

Alternative torch packages can be configured using the configurator on page 12



Rating: 120A Air/N<sub>2</sub> gas, @ 60% duty cycle. Air-Cooled Cutting Torch Range



### **Wear Parts**

Part No.	Description	Bore Ø A	Amps
SCP1220-10	Cutting Tip	1.0mm	40-50A
SCP1220-11	Cutting Tip	1.1mm	50-60A
SCP1220-12	Cutting Tip	1.2mm	60-70A
SCP1221-14	Cutting Tip	1.4mm	80-90A
SCP1221-15	Cutting Tip	1.5mm	100-110A
*SCP1221-16	Cutting Tip	1.6mm	110-120A
SCP1222-09	Cutting Tip Contact	0.9mm	30-40A
SCP1228-22	Gouging Tip	2.2mm	120A
SCP1226-10	Cutting Tip Contact	1.0mm	40-50A
SCP1226-11	Cutting Tip Contact	1.1mm	50-60A
SCP1226-12	Cutting Tip Contact	1.2mm	60-70A
SCP1227-14	Cutting Tip Contact	1.4mm	80-90A
SCP1227-15	Cutting Tip Contact	1.5mm	100-110A
SCP1227-16	Cutting Tip Contact	1.6mm	110-120A

## Spare Parts

	Part No.	Description
1	SCP1201	SCP120 70° Torch Head Kit
2	SCP1208	O Ring
3	SCP8014C	Plasma Handle Kit
4	SCPSP1	Screw Pack
5	SCP2516	Plasma Safety Trigger
6	SCP8015	Location Block
7	*SCP8019C-40 -#	Cable Assembly Complete x 4mt
	*SCP8019C-60 -#	Cable Assembly Complete x 6mt
8	SCP1250	Circle Cutting Attachment Kit

### **Retaining Caps**

Part No.	Description	
*SCP1230	Retaining Cap, 30-70A	
SCP1231	Retaining Cap , 80-120A	



Rating: 80A Air/N<sub>2</sub> gas, @ 60% duty cycle. Air-Cooled Cutting Torch Range

#### 5 3 (1)2 (10) (9) (8) (7) 6 Stand off Cutting SCP8002 SCP8006 SCP8004 Refer to Cutting Refer to Retaining Cooling Tube Electrode Swirl Ring Tip Table Cap Table Contact Cutting SCP8002 SCP8006 Refer to Cutting SCP8042 SCP8004 SCP8031 Cooling Tube Swirl Ring Shield Cap Body Shield Cap Electrode Tip Table

### Model

Description	Part No.	
Summin Diama Cutting Tauch Dades as	4mt	6mt
Suregrip Plasma Cutting Torch Package	SCMP80R-40-CF5	SCMP80R-60-CF5

Alternative torch packages can be configured using the configurator on page 12

### **Wear Parts**


<b>Cutting Tips</b>			
Part No.	Description	Bore Ø A	Amps
SCP8022-09	Cutting Tip Cross Groove	0.9mm	30-40A
SCP8028-16	Gouging Tip	1.6mm	80A
SCP8020-10	Cutting Tip	1.0mm	40-50A
SCP8020-11	Cutting Tip	1.1mm	50-60A
SCP8020-12	Cutting Tip	1.2mm	60-70A
* SCP8020-13	Cutting Tip	1.3mm	70-80A
SCP8026-10	Cutting Tip Contact	1.0mm	40-50A
SCP8026-11	Cutting Tip Contact	1.1mm	50-60A
SCP8026-12	Cutting Tip Contact	1.2mm	60-70A
SCP8026-13	Cutting Tip Contact	1.3mm	70-80A

### **Retaining Caps**

Part No.	Description	
*SCP8030	Retaining Cap	

### **Spare Parts**

	Part No.	Description
1	SCMP8001	SCMP80 180° Torch Head Kit
2	SCP2508	O Ring
3	SCP8118	Auto Torch Head Housing
4	SCPSP1-1	Screw Pack
5	SCP8110	Auto Handle
6	SCP8010	Plasma Plastic Insert
7	PB8110A	Auto Handle Insert
8	PB8030A	Auto Handle Lock Nut
9	PBL8017A	Auto Handle Spring
10	*SCP8119C-40-#	Cable Assembly Complete x 4mt
	*SCP8119C-60-#	Cable Assembly Complete x 6mt



# SCMP 120R Suregrip Surecut Plasma Cutting Torch Range **PARK**

Rating: 120A Air/N<sub>2</sub> gas, @ 60% duty cycle. **Air-Cooled Cutting Torch Range** 



5 4)-IIII 1 3 2 (10) (9) (8)  $\overline{7}$ 6 SCP1206 Stand off Cutting Swirl Ring HD SCP1202 SCP1204 SCP1207 Refer to Cutting Refer to Retaining Cooling Tube Electrode Swirl Ring Tip Table Cap Table SCP1206 Contact Cutting Swirl Ring HD SCP1202 SCP1204 SCP1207 Refer to Cutting SCP1232 SCP8042 Cooling Tube Electrode Swirl Ring Tip Table Shield Cap Body Shield Cap Model Description Part No. 6mt 4mt Suregrip Plasma Cutting Torch Package SCMP120R-40-CF5 SCMP120R-60-CF5

Alternative torch packages can be configured using the configurator on page 12

### Wear Parts

<b>Cutting Tips</b>			
Part No.	Description	Bore Ø A	Amps
SCP1220-10	Cutting Tip	1.0mm	40-50A
SCP1220-11	Cutting Tip	1.1mm	50-60A
SCP1220-12	Cutting Tip	1.2mm	60-70A
SCP1221-14	Cutting Tip	1.4mm	80-90A
SCP1221-15	Cutting Tip	1.5mm	100-110A
* SCP1221-16	Cutting Tip	1.6mm	110-120A
SCP1222-09	Cutting Tip Contact	0.9mm	30-40A
SCP1228-22	Gouging Tip	2.2mm	120A
SCP1226-10	Cutting Tip Contact	1.0mm	40-50A
SCP1226-11	Cutting Tip Contact	1.1mm	50-60A
SCP1226-12	Cutting Tip Contact	1.2mm	60-70A
SCP1227-14	Cutting Tip Contact	1.4mm	80-90A
SCP1227-15	Cutting Tip Contact	1.5mm	100-110A
SCP1227-16	Cutting Tip Contact	1.6mm	110-120A

#### **Retaining Caps**

Part No.	Description	
*SCP1230	Retaining Cap,30-70A	
SCP1231	Retaining Cap,80-120A	

### **Spare Parts**

	Part No.	Description
1	SCMP1201	SCMP120 180° Torch Head Kit
2	SCP1208	O Ring
3	SCP8118	Auto Torch Head Housing
4	SCPSP1-1	Screw Pack
5	SCP8110	Auto Handle
6	SCP8010	Plasma Plastic Insert
7	PB8110A	Auto Handle Insert
8	PB8030A	Auto Handle Lock Nut
9	PBL8017A	Auto Handle Spring
10	*SCP8119C-40-#	Cable Assembly Complete x 4mt
	*SCP8119C-60-#	Cable Assembly Complete x 6mt



Denotes torch package standard wear part set-up				
For more information please refer to the following sections:				
Cable Terminations Page 10				
Master Wear Parts Table Page 24-30				
•Wear Parts Configuration Tables Page 31-33				




## **Cutting Tips**

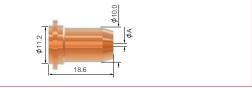
### SCP 25/40/60

Part No.	Description	BoreØA	Amps
SCP2520-06	Cutting Tip	0.65mm	10-20A
* SCP2520-08	Cutting Tip	0.8mm	20-30A
		4015 40	
SCP2520-06E	Cutting Tip Extended	0.65mm	10-20A
SCP2520-08E	Cutting Tip Extended	0.8mm	20-30A
001 2020 002	Outling hp Extended	0.011111	20-304
	25.8	+ + + +	

### **SCP 40/60**

Part No.	Description	BoreØA	Amps	
* SCP2520-09	Cutting Tip	0.9mm	30-40A	

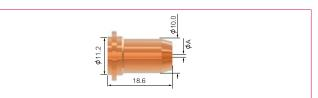




CP 40/60	Description	BoreØA	A
Part No. SCP2522-09	Description Cutting Tip Cross Groove	0.9mm	Amps 30-40A
		र २ २	
SCP2522-09E	Cutting Tip Extended Cross Groove	0.9mm	30-40A
	25.8	+ + + + + + + + + + + + + + + + + + +	
SCP2524-10	Cutting Tip Flat	1.0mm	40-50A
	21 18.6	+ + +	

### **SCP 60**

Part No.	Description	Bore∅A	Amps
* SCP2524-11	Cutting Tip Flat	1.1mm	50-60A



### **SCP 80/80R**

Part No.	Description	Bore∅A	Amps
SCP8022-09	Cutting Tip Cross Groove	0.9mm	30-40A
	21.2	0 <sup>-1</sup> 1.4, ∀¢	
SCP8028-16	Gouging Tip	1.6mm	80A
	Ø150	+ + + + + + + + + + + + + + + + + + +	

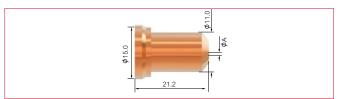
22.0



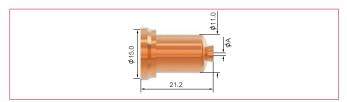
## **Cutting Tips**

### **SCP 80/80R/SCMP 80R**

Part No.	Description	Bore∅A	Amps
SCP8020-10	Cutting Tip	1.0mm	40-50A
SCP8020-11	Cutting Tip	1.1mm	50-60A
SCP8020-12	Cutting Tip	1.2mm	60-70A
* SCP8020-13	Cutting Tip	1.3mm	70-80A

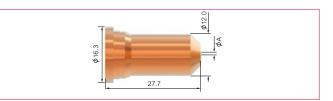


SCP8026-10	Cutting Tip Contact	1.0mm	40-50A	
SCP8026-11	Cutting Tip Contact	1.1mm	50-60A	
SCP8026-12	Cutting Tip Contact	1.2mm	60-70A	
SCP8026-13	Cutting Tip Contact	1.3mm	70-80A	

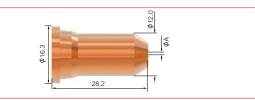


### SCP 120/120R/SCMP 120R

Part No.	Description	BoreØA	Amps
SCP1220-10	Cutting Tip	1.0mm	40-50A
SCP1220-11	Cutting Tip	1.1mm	50-60A
SCP1220-12	Cutting Tip	1.2mm	60-70A




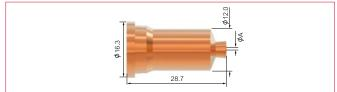
SCP1221-14	Cutting Tip	1.4mm	80-90A
SCP1221-15	Cutting Tip	1.5mm	100-110A
* SCP1221-16	Cutting Tip	1.6mm	110-120A

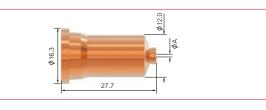


SCP1226-10	Cutting Tip Contact	1.0mm	40-50A
SCP1226-11	Cutting Tip Contact	1.1mm	50-60A
SCP1226-12	Cutting Tip Contact	1.2mm	60-70A

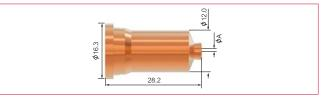
### SCP 120/120R







SCP1227-14	Cutting Tip Contact	1.4mm	80-90A	
SCP1227-15	Cutting Tip Contact	1.5mm	100-110A	
SCP1227-16	Cutting Tip Contact	1.6mm	110-120A	





## Electrodes

### SCP 25/40/60

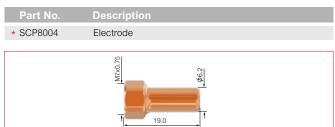
Part No.	Description
* SCP2504	Electrode



### SCP2504E Electrode Extended



### SCP 80/80R/SCMP 80R

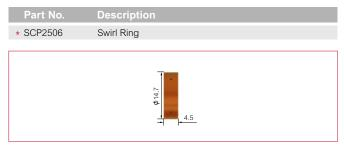


### SCP 120/120R/SCMP 120R


Part No.	Description
* SCP1204	Electrode
	0 0 0 0
	T T
	25.0 T

## **Swirl Rings**

### SCP 25/40/60

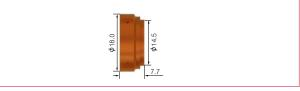


### **SCP 80/80R/SCMP 80R**



### SCP 120/120R/SCMP 120R







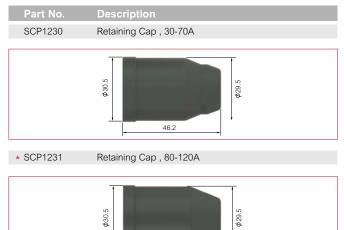
## **Retaining Caps**

### **SCP 25**

Part No.	Description
SCP2530-1	Retaining Cap, 1 hole
* SCP2530-2	Retaining Cap, 2 holes
SCP2530-4	Retaining Cap, 4 holes
	\$28.0 \$23.2

28.0

### SCP 120/120R/SCMP120R



46.2

### **SCP 40/60**

Part No.	Description
* SCP2530-6	Retaining Cap, 6 holes
SCP2530-6L	Retaining Cap, 6 holes Maximum Life



### **SCP 80/80R/SCMP 80R**

Part No.	Description
* SCP8030	Retaining Cap
. 301 0030	Retaining Cap



## **Shield Cap Bodies**

### SCP 80/80R/SCMP80R



### SCP 120/120R/SCMP120R


Part No.	Description
SCP1232	Shield Cap Body
	S 000 42.0



## **Stand off Guides**


### SCP 25/40/60

Part No.	Description
* SCP2540	Double Pointed Spacer
	4 Income




### **SCP 80/80R**

# Part No. Description \* SCP8040 Double Pointed Spacer



### SCP 120/120R



## **Shield Caps**

### SCP 80/80R/120/120R



### SCP 120/120R

Part No.	Description
SCP1241	Shield Cap Hand

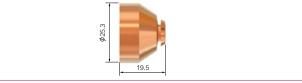
## Shield Cap Gouging

### SCP 80R/120R

Part No. SCP8042	Description Shield Cap Machine
	T <b>B</b>

### SCP 80/80R/120/120R


Part No.	Description
SCP8043	Shield Cap Gouging
	T






## **Cooling Tubes**

### SCP 80/80R/SCMP80R




### SCP 120/120R/SCMP 120R



## **Cutting Buggies**


### SCP 25/40/60

SCP2551 Cutting Buggy	Part No.	Description	
SCF2331 Cutting Buggy	SCP2551	Cutting Buggy	



### SCP 80/80R

Part No.	Description
SCP8051	Cutting Buggy



### SCP 120/120R





## **Circle / Cutting Attachment Kits**



## **Wear Parts Configuration Tables**



SCP2551 Cutting Buggy

SCP2540

Stand off Guide

### **SCP 25 Series** Stand off Cutting -SCP2504 SCP2506 Swirl Ring Electrode Extended Stand off Cutting matin

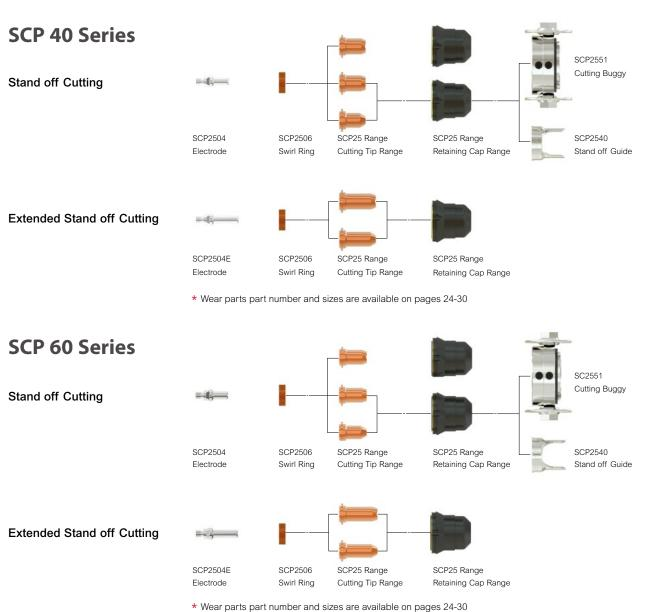
SCP2504E

Electrode



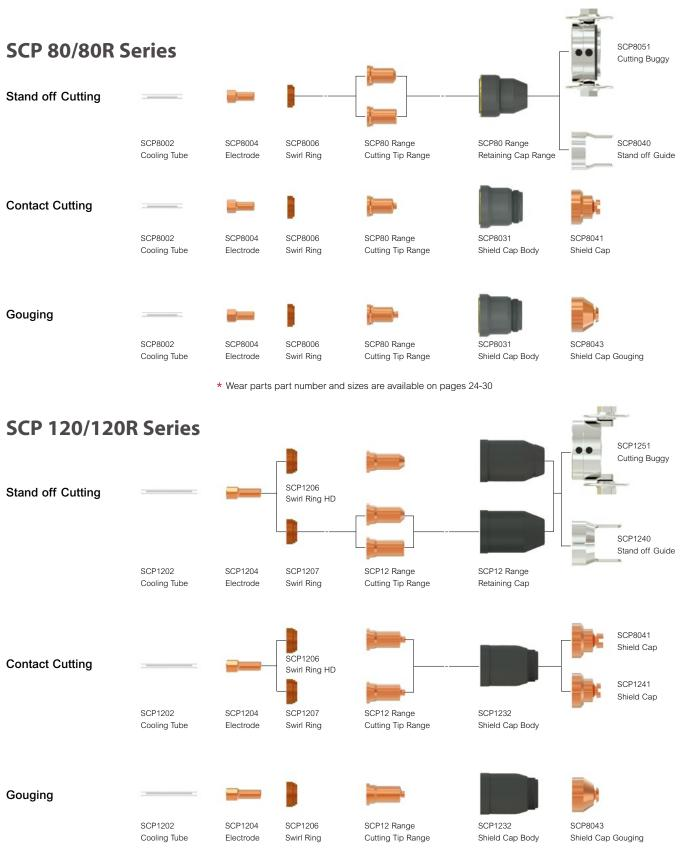
Retaining Cap Range

\* Wear parts part number and sizes are available on pages 24-30





## **Wear Parts Configuration Tables**



\* Wear parts part number and sizes are available on pages 24-30

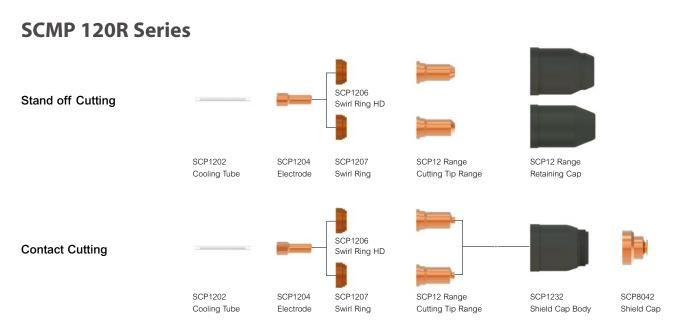
## **Wear Parts Configuration Tables**



## **SCMP 80R Series**



\* Wear parts part number and sizes are available on pages 24-30



\* Wear parts part number and sizes are available on pages 24-30







Jinan Export Processing Zone The East End of Jing Shi Dong Road Jinan 250102 P.R. China

Tel: +86 531 88239823 Fax: +86 531 88239398 Website: www.parkertorchology.com Email: info@parkertorchology.com MPP031 / V.2019.06